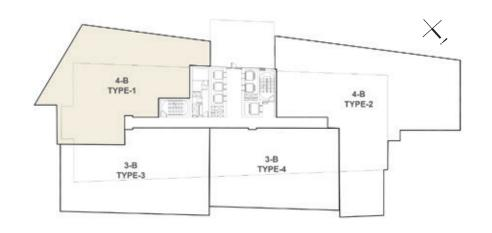


4 BEDROOMS TYPE - 01 LEVEL 5

Suite Area 2683.12 sq.ft. / 249.27 sq.m.

Terrace Area 3189.13 sq.ft. / 296.28 sq.m.

Total Area 5872.25 sq.ft. / 545.55 sq.m.



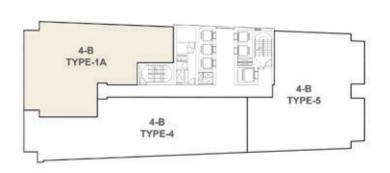


4 BEDROOMS TYPE - 01A LEVEL 35 - 36

Suite Area 2670.20 sq.ft. / 248.07 sq.m.

Terrace Area 181.26 sq.ft. / 16.84 sq.m.

Total Area 2851.46 sq.ft. / 264.91 sq.m.





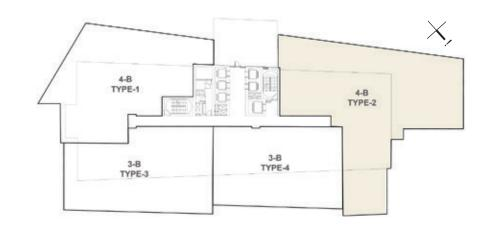


4 BEDROOMS TYPE - 02 LEVEL 5

Suite Area 2852.54 sq.ft. / 265.01 sq.m.

Terrace Area 9530.36 sq.ft. / 885.40 sq.m.

Total Area 12382.90 sq.ft. / 1150.41 sq.m.



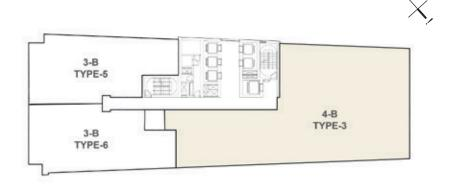


4 BEDROOMS TYPE - 03 LEVEL 32

Suite Area 3220.88 sq.ft. / 299.23 sq.m.

Terrace Area 2522.95 sq.ft. / 234.39 sq.m.

Total Area 5743.83 sq.ft. / 533.62 sq.m.



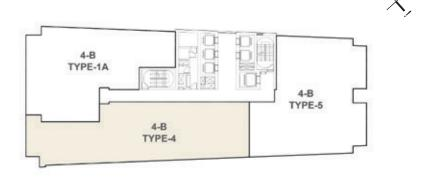


4 BEDROOMS TYPE - 04 LEVEL 35 - 36

Suite Area 3057.70 sq.ft. / 284.07 sq.m.

Terrace Area 181.05 sq.ft. / 16.82 sq.m.

Total Area 3238.75 sq.ft. / 300.89 sq.m.





4 BEDROOMS TYPE - 05 LEVEL 35 - 36

Suite Area 2881.93 sq.ft. / 267.74 sq.m.

Terrace Area 318.72 sq.ft. / 29.61 sq.m.

Total Area 3200.65 sq.ft. / 297.35 sq.m.

